# Molteni & C

## TOUCH DOWN UNIT — STUDIO KLASS 2020 UNIFOR FOR MOLTENI&C

1-



This small but functional mobile station fits the bill. It can easily follow someone around the home, adapting itself to continuous changes in layout and spatial configuration and to a range of usage modes for working seated on an armchair, office chair or stool, or standing. It acts as a service module, providing a place to store your bag and other personal items, work on a laptop, check your email, answer a message, make a phone call, or charge your devices. The project was in fact created for, and designed around, individual workers who live in different ways each day—and throughout the day—depending on the activity to be carried out.

The mobile unit has a metal structure consisting of a base with a central upright fixed to it. The upright also supports the structure of the worktop, which features vertical and horizontal sliding devices that allow the user to adjust the height and position of the worktop so that it is comfortable and ergonomic for every type of activity. The unit has a compartment where a rechargeable power bank can be inserted. The central structural upright is accessorised also with USB ports where electronic devices can be charged. To facilitate moving the workstation about the office the base is on concealed 360° swivel castors.

DATASHEET

REGISTERED DESIGN

TOUCH DOWN UNIT— STUDIO KLASS 2020

### **FINISHES**

|              | Finish pairings  |  |   |
|--------------|--|--|---|
| central body | painted dark brown<br>painted champagne<br>American walnut * | American walnut * painted bronze American walnut * | dark brown hide leather<br>painted champagne<br>American walnut * |

\* UniFor American walnut finish sample available on request

## Molteni & C

**2**-

### **TECHNICAL INFORMATION**

**CENTRAL BODY** 

Structure in painted metal with door designed for electrification.

EXTERNAL SHELL PAINT OR HIDE LEATHER

Plastic that is either painted or covered in hide leather.

EXTERNAL SHELL IN WOOD

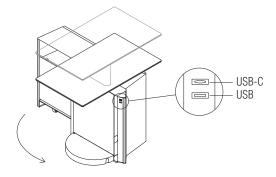
Medium density fibreboard panel with solid wood edges, covered in wood veneer.

WORKTOP

American walnut with solid wood edges.

**CASTORS** 

Base fitted with concealed castors with 360° rotation.



DATASHEET

REGISTERED DESIGN

#### TOUCH DOWN UNIT— STUDIO KLASS 2020

## **DIMENSIONS**

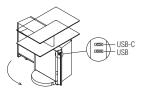
#### Notes

The TDU has a compartment that can contain a power bank. The power bank is not supplied with the product. It is advisable to use a power bank with a USB-C power output and laptop charge capacity.

Max. dimensions for purchasing the power bank:

H 23 x W 7 x D 2,5 cm / H 23 x W 7,5 x D 2 cm

H 9" x W 2 3/4" x D 1" / H 9" x W 3" x D 3/4"



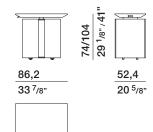
# Molteni & C

3-

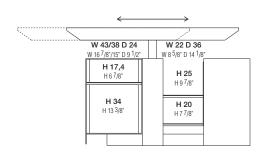
4

## mobile station

## PMO1



# dimensions of internal compartments

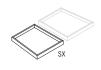






W 22/19 D 24,2 W 8 5/8"/ 7 1/2" D 9 1/2"

W 44/38 D 24,2 W 17 <sup>3</sup>/8"/ 15" D 9 <sup>1</sup>/2"



VAS1

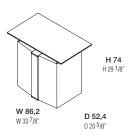


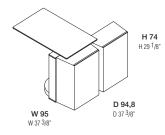


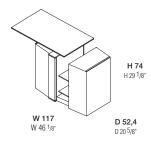
trays

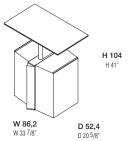
VAD1

# dimensions of the different configurations









## DATASHEET

REGISTERED DESIGN

## **DESCRIPTION**

# Molteni & C

4—

- 1 Sliding height adjustable worktop
- 2 Container with horizontal glide opening
- 3 Container with rotational opening
- 4 Auxiliary shelves
- **5** Compartment for personal items
- **6** 360° swivel castors
- 7 Power bank compartment





### DATASHEET

REGISTERED DESIGN