Molteni & C

DODA - DODA LOW— FERRUCCIO LAVIANI 2008

1-



Doda, an interpretation of the classic bergère in contemporary style. A welcoming armchair with maximum comfort, which stands out for its measured proportions between thicknesses and the meetings of straight and curved lines. With a fixed or movable base, to satisfy all needs. Available with an extra fabric cover. With Doda is the pouf Easy, combining with it to create a comfortable chaise longue. Doda Low, which features more generous proportions and a lower back. Both fabric and leather covers can be removed.

DATASHEET

REGISTERED DESIGN

1.2015

Dimensions in millimeters and inches. The right to discontinue and make changes is reserved. This information is based on the latest product information available at the time of printing.

DODA -DODA LOW— FERRUCCIO LAVIANI

FINISHES

HIGH AND LOW BACK ARMCHAIRS COVERS

fabric - leather, completely removable.

Structure exterior in leather, interior in fabric.

Structure exterior and interior in two versions of the same fabric.

ARMCHAIR AND EASY POUF WITH HOUSSE COVERS

fabric, completely removable.

EASY POUF COVERS

fabric - leather, completely removable.

Available in fire-resistant version (TB117 and BS5852).

Molteni & C

2-

TECHNICAL INFORMATION

DODA-DODA LOW INTERNAL STRUCTURE

Metal frame with elastic straps.

DODA-DODA LOW STRUCTURE UPHOLSTERY

Flexible, cold foamed polyurethane. Velveteen resin bonded cover. Polyurethane seat cushion.

EASY INTERNAL STRUCTURE

Composite solid fir (Picea abieis) and plywood.

EASY STRUCTURE UPHOLSTERY

Polyurethane foam of various densities and velveteen cover.

FEET

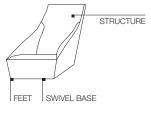
Non-slip plastic.

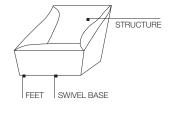
SWIVEL BASE

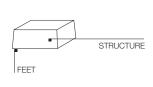
In steel painted black. 360° rotation on steel bearings.

REMOVABLE OUTER COVER

(See label attached - cover specification). The fabric / leather combination cover cannot be washed.







DODA

DODA LOW

EASY

Easy pouf

H 350

H 13 3/4"

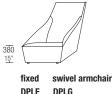
W 650 D 480

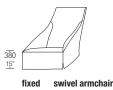
W 25 5/8" D 18 7/8"

DIMENSIONS

armchair with high back with housse with low back W 780 D 980 H 870 W 30 3/4" D 38 5/8" H 34 1/4" W 30 3/4" D 38 5/8" H 34 1/4

DPHF





DPHG

fixed swivel armch:





DPFH

Easy pouf

H 350

with housse

W 650 D 480

W 25 5/8" D 18 7/8" H 13 3/4"

DESIGN

1.2015

molteni.it

DATASHEETREGISTERED

Dimensions in millimeters and inches. The right to discontinue and make changes is reserved. This information is based on the latest product information available at the time of printing.