# Molteni & C

### ANTON — VINCENT VAN DUYSEN 2017

1–



A bed that perfectly expresses Vincent Van Duysen's design philosophy, where essentiality and carefully chosen materials achieve a perfect synthesis. Delicate but clean lines for a harmonious aesthetic balance, the result of reducing anything superfluous. Volumes which are emphasized thanks to a particular type of stitching used for the head board, the capitoné, revised in a contemporary way. Feet finished in pewter colour. Upholstery that can be completely detachable in the Molteni&C range of leather and textiles. Anton can be combined with a bench with identical frame finishings and matching upholstery.

In case of customer slatted base and/or mattress, check the correspondence of the measurements with the standard ones in the price list.



This symbol shows that the product has removable upholstery. Only qualified personnel can remove the upholstery of some of our products. If this information is pertinent, it will be included in the warnings section.



This symbol shows that the product is available on request in a fire resistant version that complies with the standards BS 5852 and TB 117-2013.

The buyer is responsible for checking to make sure that the product is suitable and compliant with the requirements for the designated use and the current applicable laws and standards for the destination and use of the product.

### DATASHEET

REGISTERED DESIGN

IX.2020

Dimensions in centimeters and inches. The right to discontinue and make changes is reserved. This information is based on the latest product information available at the time of printing.

ANTON-VINCENT VAN DUYSEN

#### **FINISHES**

FEET AND BASE FINISH pewter colour

WOODEN TOP BANCH APA03 FINISHES eucalyptus - grey oak - graphite oak

#### **TECHNICAL INFORMATION**

## Molteni & C

2-4

**HEADBOARD** 

Structure in veneer with foam rubber padding in varying densities. Velour cover.

**BED SURROUND** 

Structure in solid and multi-layer wood with moulded polyurethane padding and velour cover.

**FEET** 

Painted steel with floor slides in non-slip plastic.

REMOVABLE OUTER COVERS

(See attached card, specific for each cover).

MATTRESS-BASE SPACER

Plastic.

BENCH STRUCTURE

In steel with feet in non-slip plastic.

Chipboard panel covered with wood veneer in Eucalyptus (Eucalyptus globulus) or Oak (Quercus) painted in Molteni range colours.

BENCH SEAT

Structure in plywood with shaped polyurethane padding and and velour cover.

REMOVABLE OUTER COVERS

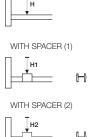
(See attached card, specific for each cover).





AVAILABLE IN FIRE-RESISTANT VERSION TB117 AND BS5852





WITHOUT SPACER





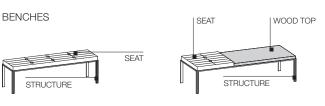
#### Mattress-base height adjustment

without spacer H 10,5 with spacer (1) H1 8,5 with spacer (2) H2 6,5

DATASHEET

REGISTERED DESIGN

IX.2020



Dimensions in centimeters and inches. The right to discontinue and make changes is reserved. This information is based on the latest product information available at the time of printing.

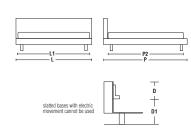
#### ANTON— VINCENT VAN DUYSEN 2017

#### **DIMENSIONS**

#### Notes

- ▶ Slatted bases with electric movement cannot be used.
- ▶ Depth of 211 cm (83") (inner measurement) is also available on ALE16 ALE17 ALE18 ALE20.

# Molteni & C

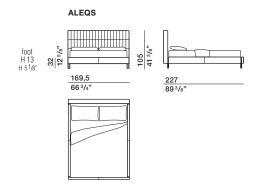


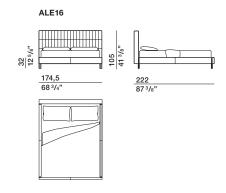
	INNER DIMENSIONS		OUTER DIMENSIONS	
	L1	P2	L	P
	Width	Length	Width	Length
ALEQS	<b>155</b> 61"	<b>206</b> 81 <sup>1</sup> /8"	<b>169,5</b> 66 3/4"	<b>227</b> 89 3/8"
ALE16	<b>160</b> 63"	<b>201</b> 79 1/8" standard model *	<b>174,5</b> 68 3/4"	222 87 3/8" standard model *
ALE17	<b>170</b> 66 7/8"	<b>201</b> 79 1/8" standard model *	<b>184,5</b> 72 5/8"	222 87 3/8" standard model *
ALE18	<b>180</b> 70 7/8"	201 79 1/8" standard model *	<b>194,5</b> 76 5/8"	222 87 3/8" standard model *
ALE20	<b>200</b> 78 3/4"	201 79 1/8" standard model *	<b>214,5</b> 84 1/2"	222 87 3/8" standard model *
ALEKS	<b>195</b> 76 3/4"	<b>206</b> 81 <sup>1</sup> /8"	<b>209,5</b> 82 <sup>1</sup> /2"	<b>227</b> 89 3/8"
		* <b>211</b> on request 83"		* <b>232</b> on request 91 3/8"

D / D1 Space for insertion of the slatted base 6,5 / 26 21/2" / 10 1/4" 8,5 / 24 33/8" / 91/2" 10,5 / 22 41/8" / 85/8"

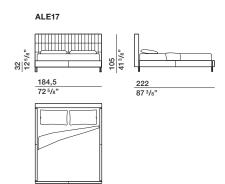
**3**-

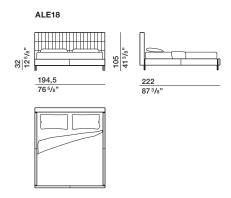
bed taking a single slatted base or 2 individual slatted bases





bed taking a single slatted base or 2 individual slatted bases





#### DATASHEET

REGISTERED DESIGN

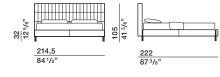
IX.2020

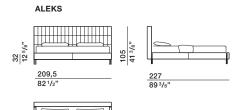
## ANTON-VINCENT VAN DUYSEN 2017

#### **DIMENSIONS**

ALE20

bed taking a single slatted base or 2 individual slatted bases



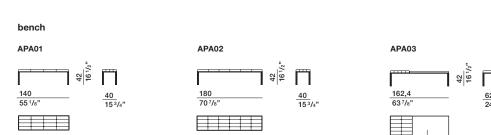


wood

# Molteni & C







### DATASHEET

REGISTERED DESIGN

IX.2020