Molteni&C

808--MDT 2007



A system of storage units with drawers for any room in the house, in all sizes and colours. The product's main characteristic is the drawer front in two parts: the inside part is always in the same finish as the structure; the outer part is shaped to form the handle, available in several finishes that can be matched without depending on the finish of the internal part. The drawers have soft closing runners.

DATASHEET

1— 3

REGISTERED DESIGN I.2015

molteni.it

2-

З

FINISHES

STRUCTURE AND INTERIOR FRONT FINISHES (always in the same finishes)

FRONT FINISHES (the finishes can differ from those of the structure)

MATT LACQUER STRUCTURE / INTERIOR FRONT / FRONT FINISHES in the Molteni range colours

GLOSSY LACQUER FRONT FINISHES in the Molteni range colours

Molteni&C WOODEN STRUCTURE / INTERIOR FRONT / FRONT FINISHES grey oak - black oak - light elm - dark elm

TECHNICAL INFORMATION

STRUCTURE, BASE AND BACK (WOOD VERSION) Panel of particle wood faced with Oak (Quercus) or Elm (Ulmus rubra) veneer wood.

STRUCTURE, BASE AND BACK (MATT LACQUERED VERSION) Panel of particle wood coated with melamine paper painted in the colours of the Molteni range.

BOTTOM FRONT AND FRONT (WOOD VERSION) MDF panel faced with Oak or Elm veneer wood.

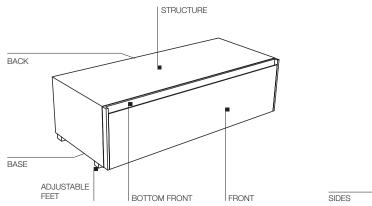
BOTTOM FRONT AND FRONT (MATT LACQUERED VERSION) MDF panel coated with melamine paper painted in the colours of the Molteni range.

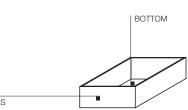
FRONT (GLOSSY LACQUERED VERSION) MDF panel, painted in the glossy polyester finish in the colours of the Molteni range.

DRAWER INNER SIDES Support made of a central multilayer panel with MDF panels on the outside, coated with melamine paper.

DRAWER INNER BOTTOM Panel of particle wood coated with melamine paper.

ADJUSTABLE FEET Non-skid plastic material.





DATASHEET

REGISTERED DESIGN I.2015



DIMENSIONS

drawer units

W 500 D 540 H 360 W 19 3/4" D 21 1/4" H 14 1/8"



CT05/03

Molteni & C

3— 3 **drawer units** W 500 D 540 H 450 W 19 3/4" D 21 1/4" H 17 3/4"



drawer units

W 750 D 540 H 740 W 29 1/2" D 21 1/4" H 29 1/8"



drawer units W 500 D 540 H 1410 W 19 ³/4" D 21 ¹/4" H 55 ¹/2"



CT05/13

W 750 D 540 H 360 W 29 ¹/2" D 21 ¹/4" H 14 ¹/8"

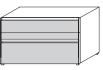


CT07/03

W 750 D 540 H 450 W 29 ¹/₂" D 21 ¹/₄" H 17 ³/₄"

[
<u></u>	
CT07/04	

W 1250 D 540 H 740 W 49 1/4" D 21 1/4" H 29 1/8"



CT12/07

DATASHEET

REGISTERED DESIGN I.2015

molteni.it

FINISHES


	MATT LACQUI OPEN G LACQUI	iRAIN	COLOUREI GLASS	D ETCHED COLOURED GLASS
CHALK WHITE	•	•	•	•
IVORY	•			
PEARL	٠	•	•	•
SILICA	٠	•	•	•
SAND	٠	•	•	•
PLATINUM	٠	•	•	•
DUNE	٠	•	•	•
CLAY	٠	•	•	•
DOLOMITE GREY	٠	•	•	•
BORDEAUX	٠	•	•	•
МОКА	٠	٠	•	•
ORANGE	•	٠	•	•
MUSTARD	٠	٠	•	•
CARAMEL	٠	٠	•	•
LIGHT BLUE GREY	٠	•	•	•
AQUAMARINE	٠	•	•	•
VENETIAN RED	•	•	•	•
LEAD	•	•	•	•
ANTHRACITE	٠	•	•	•
BLACK	٠	٠	•	•
LESSLESS RED only matt lacquer	•			

FINISHES

WOODS

MARBLES

GRES



MILLERIGHE GLISS QUICK FRONT

CHALK WHITE

FRONT

MILLERIGHE

GLISS QUICK, GLISS 5TH STRUCTURE



DWELL DOOR FRAME, TRACK COVERING PROFILES

ANODISED ALUMINIUM
BROWN ALUMINIUM

PEARL



CARTAPAGLIA GLISS QUICK, GLISS WALK-IN FRONT

WHITE

Millerighe dark finish available also for Gliss Walk-In where specifically indicated in the pricelist

ANTHRACITE